This chapter examines trends in the available **telecommunication and internet infrastructure** measured by number of telephone and broadband subscriptions. Data used in this chapter are collected from the telecommunication and internet service providers (supply side) and should be distinguished from data based on ICT users' surveys (demand side).

Reference period: end of the year

Definitions:

- Fixed telephone subscription refers to a natural person or legal entity connected to the public switched telephone network (PSTN) including usage of IP telephony (VoIP technology). Number of fixed telephone subscriptions is measured as a number of active fixed telephone lines (PSTN lines) and VoIP fixed line subscriptions (VoIP lines).
- Mobile telephone subscription refers to a natural person or legal entity
 connected to a public mobile telephone service that provides access to
 the PSTN using cellular technology and offering voice communication.
 Number of mobile telephone subscriptions is measured as a number of
 active SIM cards. Both post-paid and active prepaid SIM cards that
 have been used during the last three months are included.
- The telephone traffic originated in fixed or mobile telephone networks is measured by means of the number of actually called minutes (real minutes of calling) during the reference year, not the invoiced ones.
- Broadband subscription includes both fixed (wired and wireless) and mobile access to the Internet with nominal speed 256 or more kbit/s, in one or both directions
- Fixed (wired) broadband subscription by technology includes:
 - xDSL line is a technology using digital subscriber line (DSL) and enabling connectivity over ordinary copper telephone lines. It includes all DSL lines such as ADSL or VDSL.
 - Cable modem (CATV) internet service using a modem attached to a Hybrid Fiber Coaxial wiring originally developed to carry television signals (cable television network). Like xDSL, broadband cable provides a continuous connection with an ISP.
 - Fibre (FTTx) optical connections of the type of FTTH (Fibre to the Home), when the optical fibre takes the optical connectivity to the dwelling, and FTTB (Fibre to the Building), when the optical fibre takes the optical connectivity to the building only and indoor the connection is distributed by other means.
- Fixed (wireless) broadband subscription (FWA) is the terrestrial internet connection by means of a radio system both in licensed frequency bands (e.g. WiMAX) and in frequency bands with no licence required (Wi-Fi). It is characteristic by the placing of the end point device on a fixed location. It is included only if these services are used as the transport mechanism of the Internet service provider (ISP).
- Mobile broadband subscription by technology includes:
 - Standard mobile 3G subscription via SIM cards (only active use),
 - Dedicated data subscription based on 3G (CDMA or UMTS) standards offered separately from voice services, either as an add-on data package to voice service via SIM cards or a standalone service using data cards or mobile access sticks such as USB modems, dongles or keys integrated usually into portable PCs or tablets for continuous connection with an ISP.

Statistical information from the **Czech Telecommunication Office** (http://www.ctu.eu) was used as main data source for the Czech Republic.

The ITU online database was used for the international comparison. More information can be found at: http://www.itu.int/ITU-D/ict/

For further information on ICT infrastructure see:

http://www.czso.cz/eng/redakce.nsf/i/telecommunication infrastructure and internet

Tab. A1 Fixed telephone network in the Czech Republic

thous./ mil.

	2010	2011	2012
	2010	2011	2012
PSTN lines (thous.)	1 889	1 683	1 515
Residential	989	888	765
Business	882	778	735
Public payphones	18	17	15
VoIP lines (thous.)	462	579	617
Residential	300	319	354
Business	162	260	263
Outgoing phone traffic - PSTN lines (mil. minutes)	2 418	2 156	1 897
National	2 274	2 028	1 786
International	144	128	111
National outgoing phone traffic - VoIP lines (mil. minutes)	489	546	527

Figure A1 Fixed telephone subscriptions - PSTN lines

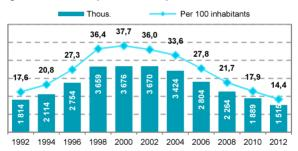


Figure A2 Fixed telephone (PSTN) lines (million)

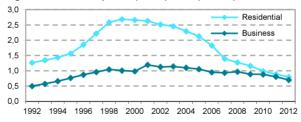
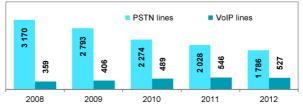
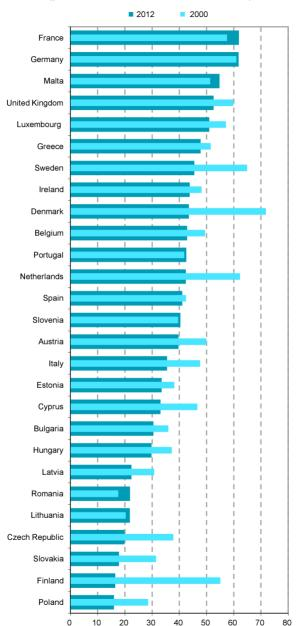


Figure A3 Domestic outgoing telephone traffic in fixed telephone network (mil. minutes)



Source: Czech Telecommunication Office

Figure A4 Fixed telephone subscriptions (per 100 inhabitants, PSTN and VoIP lines)



Source: International Telecommunication Union

Tab. A2 Mobile telephone network in the Czech Republic

thous./ mil.

	2010	2011	2012
Subscriptions (thous. active SIM cards)	14 359	14 215	14 456
Pre-paid cards	7 072	6 620	6 548
Post-paid cards	7 287	7 595	7 908
Outgoing mobile phone traffic (mil. min.)	14 954	15 541	16 169
National	14 638	15 209	15 862
International	316	332	307

Figure A5 Mobile telephone subscriptions - Active SIM cards



Figure A6 Mobile telephone subscriptions by type of used SIM card (million)

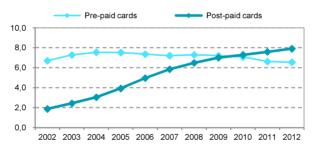
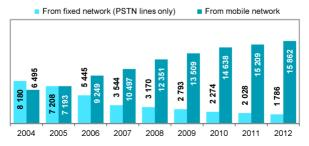
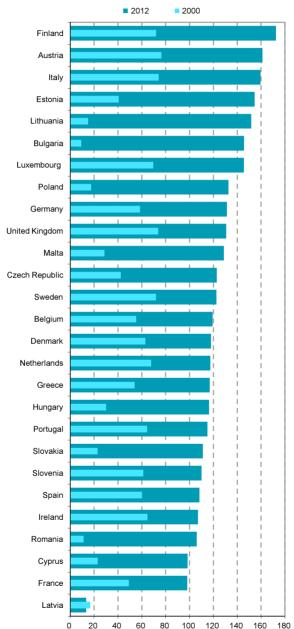


Figure A7 Domestic outgoing telephone traffic (mil. minutes)



Source: Czech Telecommunication Office

Figure A8 Mobile phone subscriptions (active SIM cards per 100 inhabitants)



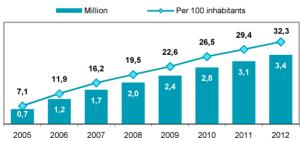
Source: International Telecommunication Union

Tab. A3 Broadband network in the Czech Republic

Subscriptions (thous.)

	Subscriptions (trious.)			
	2010	2011	2012	
Fixed wired broadband, total	1 534	1 670	1 767	
By technology:				
DSL (ADSL) lines	859	918	951	
Cable modem (CATV)	481	516	523	
Fibre (FTTx)	194	236	293	
By connection speed:				
< 2 Mbit/s	45	38	5	
≥ 2 Mbit/s < 10 Mbit/s	941	882	781	
≥ 10 Mbit/s < 100 Mbit/s	538	733	938	
≥ 100 Mbit/s	10	17	43	
Fixed wireless broadband, total	713	847	985	
By connection speed:				
< 2 Mbit/s	147	96	75	
≥ 2 Mbit/s < 10 Mbit/s	514	614	641	
≥ 10 Mbit/s < 100 Mbit/s	52	137	265	
≥ 100 Mbit/s	0	0	4	
Mobile broadband, total		4 569	4 643	
Dedicated data subscriptions for stand-alone				
services via data cards/keys only	542	578	647	
Dedicated data subscriptions via SIM cards				
provided independently of voice services		1 353	2 133	
Internet access using standard		0.000	4 000	
mobile subscription via SIM cards		2 638	1 863	

Figure A9 Permanent broadband subscriptions*



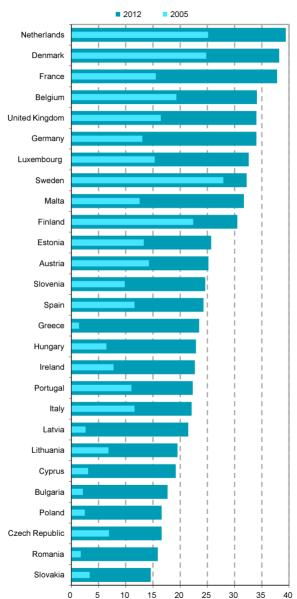
^{*} Does not include mobile connection via SIM cards

Figure A10 Fixed wired broadband subscriptions



Source: Czech Telecommunication Office

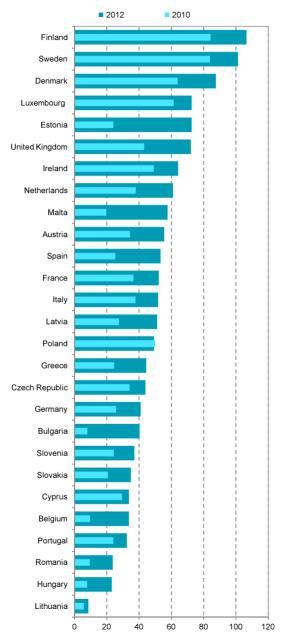
Figure A11 Fixed wired broadband subscriptions (per 100 inhabitants)



Note: Does not include fixed wireless access (FWA, WiFi) and mobile broadband connections.

Source: ITU Database 2013

Figure A12 Mobile broadband subscriptions (per 100 inhabitants)



Source: ITU Database 2013