

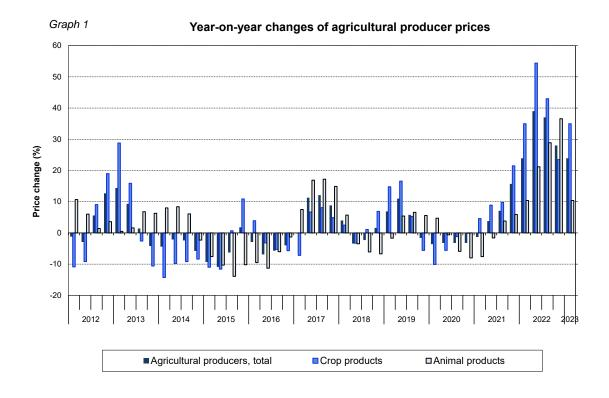
19 April 2023

Trends in producer price indices in Q1 2023

In Q1 2023, compared to Q4 2022, agricultural producer prices went up by 2.6%. Year-onyear (y-o-y) they grew by 19.4% in Q1 2023. Industrial producer prices rose by 4.2% in Q1 2023 compared to Q4 2022. Y-o-y they were higher by 15.0% in Q1 2023. Construction work prices increased by 1.7% in Q1 2023 compared to Q4 2022. Y-o-y they rose by 10.3% in Q1 2023. Service producer prices in the business sphere soared by 1.4% in Q1 2023 compared to Q4 2022. Y-o-y they grew by 5.8% in Q1 2023.

In **Q1 2023**, compared to **Q4 2022**, agricultural producer prices were higher by 2.6%. On the increase were prices of eggs (+22.7%), vegetables (+21.0%), potatoes (+15.6%), milk (+4.2%) and pigs for slaughter (+2.8%). Prices of oleaginous crops (-12.0%), cereals (-6.9%) and cattle for slaughter (-0.4%) decreased.

Agricultural producer prices increased by 19.4%, **y-o-y**, in **Q1 2023**. Prices in crop production grew by 9.8% due to price increases in cereals (+16.3%), potatoes (+37.3%) and vegetables (+50.4%). Prices of fruit (-8.7%) and oleaginous crops (-8.6%) fell. Prices in animal products soared by 34.8%. On the increase were prices of eggs (+82.9%), pigs for slaughter (+51.1%), milk (+31.6%), poultry (+29.8%) and cattle for slaughter (+16.2%).



Information Services Unit – Headquarters

Are you interested in the latest data connected with inflation, GDP, population, wages and much more? You can find them on pages of the Czech Statistical Office on the Internet: www.czso.cz tel: +420 274 052 304, e-mail: infoservis@czso.cz





In **Q1 2023**, compared to Q4 2022, **industrial producer prices** were higher by 4.2%. Prices rose in 'coal and lignite' (+65.9%), 'crude petroleum and natural gas' (+54.9%), 'electricity, gas, steam and air conditioning' (+15.5%) and 'natural water, water treatment and supply services' (+16.3%). Prices were higher in 'food products' (+2.3%). Decreasing were prices primarily in 'coke, refined petroleum products'. Prices were lower in 'wood and of products of wood and cork' (-7.2%) and 'basic metals' (-4.9%).

Table 1: Industrial producer price indices. quarter-on-quarter comparison

Code	Name	Year					
			2023				
		Q2	Q3	Q4	Q1		
	TOTAL	107.8	102.1	100.3	104.2		
в	Mining and quarrying	106,0	100.7	103.9	138.9		
С	Manufactured products	109.5	101.2	99.6	99.9		
D	Electricity, gas, steam and air conditioning	101.5	106.7	102.6	115.5		
Е	Water supply, sewerage, waste manag. and rem. serv.	100.0	100.0	100.0	116.3		

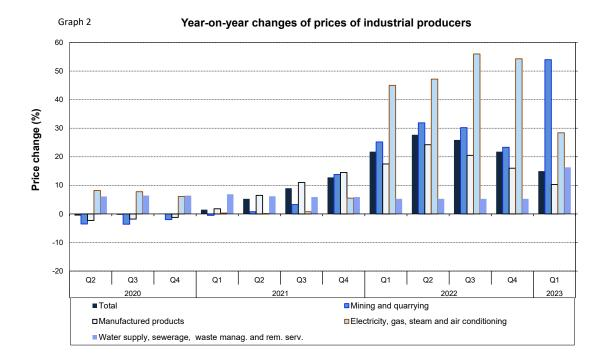
In Q1 2023, industrial producer prices went up by 15.0% **y-o-y** (in Q4 2022 they grew by 21.8%). Prices rose primarily in 'coal and lignite' (+81.3%) and 'crude petroleum and natural gas' (+73.2%). Prices were higher in 'electricity, gas, steam and air conditioning' (+28.4%), 'food products' (+26.5%), 'other non-metallic mineral products' (+24.2%) and 'natural water, water treatment and supply services' (+16.3%). On the decrease were prices only in 'coke, refined petroleum products'.

Table 2: Industrial producer price indices, year-on-year comparison

	Name	Year					
Code		2022	2023				
		Q4	January	February	March	Q1	
	TOTAL	121.8	119.0	116,0	110.2	115.0	
в	Mining and quarrying	123.3	154.0	153.3	154.6	154.0	
С	Manufactured products	116.0	113.6	111.6	105.9	110.3	
D	Electricity, gas, steam and air conditioning	154.3	135.7	128.5	121.4	128.4	
E	Water supply, sewerage, waste manag. and remediation serv.	105.3	116.3	116.3	116.3	116.3	

Are you interested in the latest data connected with inflation, GDP, population, wages and much more? You can find them on pages of the Czech Statistical Office on the Internet: www.czso.cz tel: +420 274 052 304, e-mail: infoservis@czso.cz





In **Q1 2023**, according to an estimate, **construction work prices** compared to **Q4 2022** (after specification) were higher by 1.7%. Prices of construction material and products input rose by 1.9%.

Construction work prices, according to an estimate, grew by 10.3%, **y-o-y**, in **Q1 2023** compared to **Q1 2022** (after specification). Prices of construction material and products input went up by 12.7%, y-o-y.

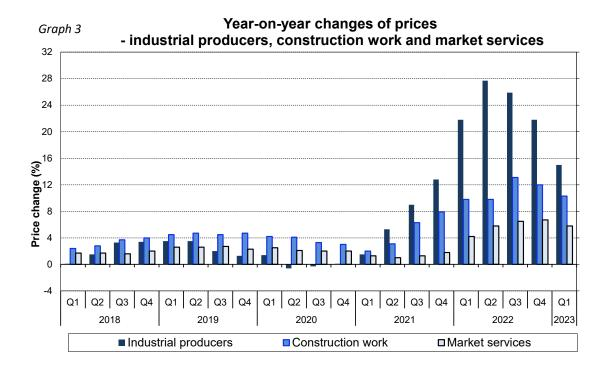
In **Q1 2023**, compared to those in **Q4 2022**, **service producer prices in the business sphere** rose by 1.4%. On the increase were prices in 'employment services' (+10.8%), 'information services' (+9.1%) and 'postal and courier services' (+5.3%). Decreasing were prices of 'advertising and market research services' (-13.8%). Service producer prices in the business sphere, excluding advertising services, went up by 2.6%.

Service producer prices in the business sphere grew in total by 5.8%, **y-o-y**, in **Q1 2023**. Prices in 'employment services' (+25.9%), 'information services' (+13.1%), 'postal and courier services' (+7.3%), 'land transport services' (+4.9%) and 'advertising and market research services' (+4.8%) were higher. Service producer prices in the business sphere, excluding advertising services, grew by 6.0%.

Information Services Unit – Headquarters

Are you interested in the latest data connected with inflation, GDP, population, wages and much more? You can find them on pages of the Czech Statistical Office on the Internet: www.czso.cz tel: +420 274 052 304, e-mail: infoservis@czso.cz





Contact person

Ing Miloslav Beránek Industrial and International Trade Prices Statistics Unit E-mail: <u>miloslav.beranek@czso.cz</u> Phone: (+420) 274 052 665