

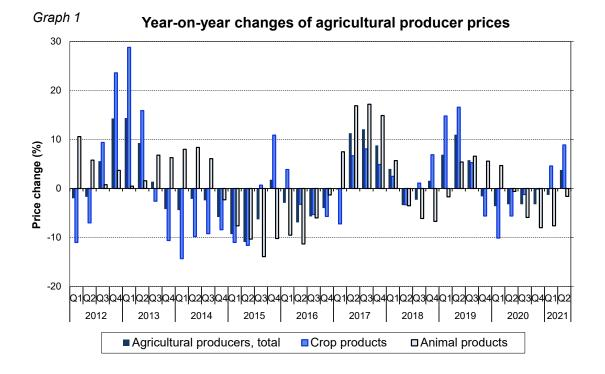
20 July 2021

Trends in producer price indices in Q2 2021

In Q2 2021, compared to Q1 2021, agricultural producer prices (+6.0%), industrial producer prices (+2.8%), construction work prices, according to an estimate (+1.4%) and service producer prices in the business sphere (+0.7%) all grew. In Q2 2021, agricultural producer prices (+3.8%), industrial producer prices (+5.3%), construction work prices, according to an estimate (+3.1%) and service producer prices in the business sphere (+1.0%) all went up, year-on-year (y-o-y).

In **Q2 2021**, compared to **Q1 2021**, **agricultural producer prices** went up by 6.0%. On the increase were prices of potatoes (+14.1%), pigs for slaughter (+10.2%), oleaginous crops (+9.5%), cereals (+6.8%), poultry (+1.2%) and milk (+0.6%). Prices of eggs fell by 0.6%.

Agricultural producer prices increased by 3.8%, **y-o-y**, in **Q2 2021**. Prices in crop production rose by 8.9%. On the increase were prices of cereals (+12.0%) and oleaginous crops (+11.0%). Prices of fruit (-5.2%), fresh vegetables (-12.1%) and potatoes (-15.5%) dropped. Prices in animal products fell by 1.6% due to lower prices of pigs for slaughter by 17.7%. Prices of milk (+2.9%), cattle for slaughter (+3.3%) and eggs (+4.6%) were higher.



In **Q2 2021**, compared to Q1 2021, **industrial producer prices** were higher by 2.8%. Prices rose primarily in 'chemicals and chemical products' (+18.8%). Prices grew strongly in 'coke, refined petroleum products'. Price were higher in 'basic metals, fabricated metal products'

Information Services Unit – Headquarters

Are you interested in the latest data connected with inflation, GDP, population, wages and much more? You can find them on pages of the Czech Statistical Office on the Internet: www.czso.cz tel: +420 274 052 304, e-mail: infoservis@czso.cz



(+5.8%), 'wood, wood products, paper, printing' (+5.4%) and 'food products, beverages, tobacco' (+1.0%). On the decrease were prices in 'transport equipment' (-0.6%) and 'computer, electronic and optical products' (-0.1%).

Code	Name		Year				
		2020		2021			
		Q3	Q4	Q1	Q2		
	TOTAL	100.1	100.1	102.2	102.8		
в	Mining and quarrying	99.4	99.5	101.1	100.6		
С	Manufactured products	100.1	100.3	102.5	103.5		
CA	Food products, beverages, tobacco products	99.0	99.5	99.9	101.0		
СВ	Textiles, clothes, leather and leather products	99.8	100.8	100.5	102.0		
CC	Wood, wood product, paper, printing	99.0	99.8	101.1	105.4		
CD	Coke, refined petroleum products	i.d.	i.d.	i.d.	i.d.		
CE	Chemicals and chemical products	102.3	102.2	111.5	118.8		
CF	Basic pharmaceutical products	98.4	101.2	101.2	100.4		
CG	Rubber and plastic prod., other non-metallic min. prod.	99.7	100.2	100.1	102.8		
СН	Basic metals, fabricated metal products	98.9	101.3	104.5	105.8		
CI	Computer, electronic and optical products	97.6	100.0	99.8	99.9		
CJ	Electrical equipments	100.1	101.4	100.4	102.1		
СК	Machinery and equipment n.e.c.	99.9	100.1	100.3	101.0		
CL	Transport equipment	99.0	100.4	98.7	99.4		
СМ	Furniture, other manufactured product	100.3	100.3	101.7	100.6		
D	Electricity, gas, steam and air conditioning	99.8	99.3	101.0	100.0		
E	Water supply, sewerage, waste manag. and rem. serv.	100.4	100.0	105.9	100.0		

Notes: i.d. refers to individual data.

n.e.c. denotes not elsewhere classified.

In Q2 2021, industrial producer prices went up by 5.3% **y-o-y** (in Q1 2021 they increased by 1.5%). Prices rose primarily in 'chemicals and chemical products' (+38.4%), due to the low comparative base in Q2 2020. Prices went up in 'basic metals, fabricated metal products' (+10.7%). Prices decreased in 'transport equipment' and 'computer, electronic and optical products' (-2.6% both). Lower were prices also in 'food products, beverages, tobacco' (-0.6%).

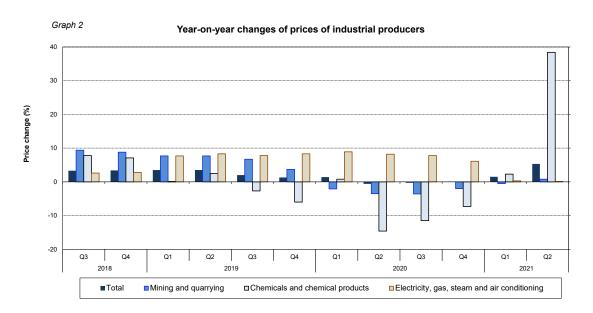
Are you interested in the latest data connected with inflation, GDP, population, wages and much more? You can find them on pages of the Czech Statistical Office on the Internet: www.czso.cz tel: +420 274 052 304, e-mail: infoservis@czso.cz



Table 2: Industrial producer price indices. year-on-year comparison

Code	Name	Year 2021					
			TOTAL	101.5	104.6	105.1	106.1
в	Mining and quarrying	99.5	101.0	100.3	101.1	100.8	
С	Manufactured products	101.8	105.6	106.3	107.4	106.5	
CA	Food products. beverages. tobacco	98.4	98.1	99.3	100.7	99.4	
СВ	Textiles. clothes. leather and leather products	101.8	102.6	102.8	104.0	103.1	
СС	Wood. wood product. paper. printing	100.9	102.8	104.3	108.9	105.4	
CD	Coke. refined petroleum products	i.d.	i.d.	i.d.	i.d.	i.d.	
CE	Chemicals and chemical products	102.3	132.4	143.3	139.6	138.4	
CF	Basic pharmaceutical products	100.6	100.3	100.4	103.0	101.2	
CG	Rubber and plastic products. other non-metallic min. products	101.0	102.3	102.4	103.4	102.7	
СН	Basic metals. fabricated metal products	106.6	107.5	110.4	114.1	110.7	
CI	Computer. electronic and optical products	100.5	98.0	96,0	98.1	97.4	
CJ	Electrical equipments	103.6	104.3	103.7	104.2	104.1	
СК	Machinery and equipment n.e.c.	101.9	101.3	100.9	101.5	101.2	
CL	Transport equipment	101.7	98.6	96.3	97.4	97.4	
СМ	Furniture. other manufactured products	103.7	102.8	102.8	103.1	102.9	
D	Electricity. gas. steam and air conditioning	100.3	99.9	100.2	100.2	100.1	
Е	Water supply. sewerage. waste manag. and remediation serv.	106.9	106.9	105.9	105.9	106.2	

Notes: i.d. refers to individual data. n.e.c. denotes not elsewhere classified.



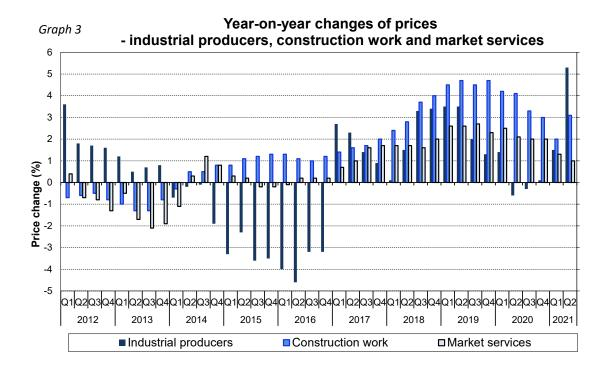
In **Q2 2021**, according to an estimate, **construction work prices** compared to **Q1 2021** (after specification) were higher by 1.4%. Prices of construction material and products input rose by 4.7%.

Construction work prices, according to an estimate, grew by 3.1%, y-o-y, in **Q2 2021** compared to **Q2 2020** (after specification). Prices of construction material and products input grew by 7.8%, y-o-y.

Information Services Unit - Headquarters

Are you interested in the latest data connected with inflation, GDP, population, wages and much more? You can find them on pages of the Czech Statistical Office on the Internet: www.czso.cz tel: +420 274 052 304, e-mail: <u>infoservis@czso.cz</u>





In **Q2 2021**, compared to those in Q1 2021, **service producer prices in the business sphere** went up by 0.7%. On the increase were prices in 'advertising and market research services' (+9.6%), 'employment services' (+4.3%), 'postal and courier services' (+2.0%), 'management consulting services' (+1.5%) and 'publishing services' (+1.0%). On the decrease were prices of 'architectural and engineering services' (-2.2%) and 'information services' (-4.4%). Service producer prices in the business sphere, excluding advertising services, went up by 0.2%.

Service producer prices in the business sphere grew in total by 1.0%, y-o-y, in **Q2 2021**. Prices in 'employment services' (+6.1%), 'computer programming, consultancy and related services' (+3.1%), 'management consulting services' (+2.4%) and 'security and investigation services' (+3.5%) went up. Prices of 'postal and courier services' (+2.0%), 'real estate services' (+1.5%) and 'land transport services' (+1.4%) also increased. Lower prices were recorded in 'architectural and engineering services' (-1.2%) and 'advertising and market research services' (-1.8%). Service producer prices in the business sphere, excluding advertising services, grew by 1.2%.

Contact person

Ing Miloslav Beránek Industrial and International Trade Prices Statistics Unit E-mail: <u>miloslav.beranek@czso.cz</u> Phone: (+420) 274 052 665

Information Services Unit – Headquarters

Are you interested in the latest data connected with inflation, GDP, population, wages and much more? You can find them on pages of the Czech Statistical Office on the Internet: www.czso.cz tel: +420 274 052 304, e-mail: infoservis@czso.cz